- 1. State true or false.
 - i. The CPU mouse stands for central pointing unit.

ii. A keyboard has only 10 keys.

iii. A computer mouse is the brain of a computer.


iv. A computer mouse helps to point at things on a computer monitor.

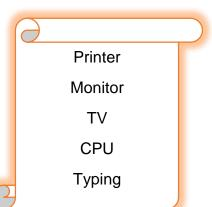
v. Speakers are used to listen to music.

2. Rearrange the jumbled words.

Jumbled words	Arranged Words
OITNP	
INARB	
TONMIOR	
ERIRPNT	
EYKS	

3. Fill in the blanks with correct words.





- 1. A computer monitor looks like a _____.
- 2. The _____is the brain of a computer.
- The keys of the keyboard are used for ______.
- **5.** A _____ is used to take a copy of what we see on the monitor on a sheet of a paper.
- 4. Write the names of the two parts of a computer shown below.







5. Drag and Drop.




I help enter information into the computer.	
I am used to point at things and select them	
I he <mark>lp produ</mark> ce sound.	
I am the brain of a computer.	
I can help you get a printed copy.	Cotton






Class: ONE

Join the dots from 1-20 and color the figure.







6. Choose the correct option.

4		CD	11	sta	nd	c f		,
1	۱ ـ ۱	ĿР	U	sta	na	s i	:OI	Г

- A Central Processing unit
- © Central Promoting unit
- Central Picking unit

2. ____ are used to listen to music.

- A Mouse
- B Keyboard
- © CPU

Speakers

3. _____ is the brain of a computer.

- A Keyboard
- ® CPU
- © Mouse

Printer

4. A computer monitor looks like a _____.

- (A) CD
- ® TV

© clock

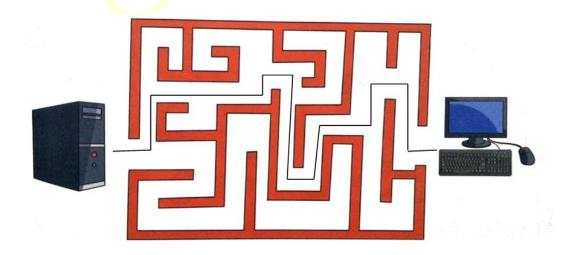
① table

5. The main parts of a computer are

- A Keyboard
- **®**Mouse
- © CPU

all of these

7. The CPU in this picture does not know how to reach its computer. Can you show it the way?



8. Match the column.

Column A	Column B
CPU	Typing
Keyboard 	Looks like a TV
Monitor	Point at things
Speaker	Brain of the Computer
Mouse	listen to music

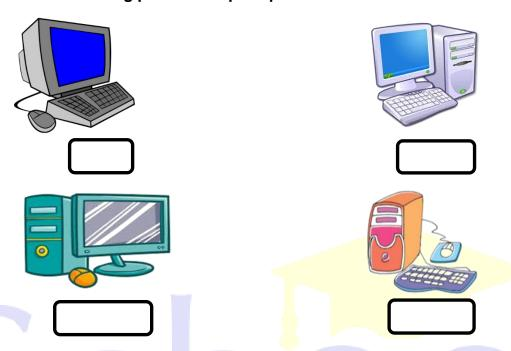
9. Search the following parts of computer in the grid given below.

CPU BOX	KEYBOARD	SPEAKER	MOUSE	MONIOR

A	M	0	Z	Ä	۲	0	R	T	С
N	S	Р	T	1	M	К	R	٥	Р
Т	K	Е	Y	В	0	A	R	D	U
S	W	N	E	W	U	Т	L	А	В
U	7	М	Р	А	Ø	D	Н	Ø	0
s	Р	E	Α	К	E	R	Е	F	x




10. Look at the pictures carefully. Identify the missing part in each picture. Write the name of the missing part in the space provided.



11. Visit the computer lab and make a list of all the parts of a computer that you saw and try to draw their pictures.

Parts of a computer	Pictures
Page	

12. Crosswords.



Across Down

- 2. the brain of a computer
- 4. used for typing
- 5. it is used to point at things

- 1. used for listening music
- 3. used to take printouts
- 13. Answer the following questions.
- 1. Name the main parts of a computer. Ans.

2. Compare the common features between a monitor and television.

Ans._____

- 3. Why is the CPU essential for the computer to work properly? Ans._____



Class: ONE Worksheet: Parts of a computer Con	<u>nputer</u>
4. Is it possible to print information from a computer screen us a device?	sing
Ans	
5. What does a computer mouse do?	
Ans	
14. Comprehension.	
Read the paragraph carefully and answer the following questions.	
A computer has different parts that would to gother to halp up you it. The	
A computer has different parts that work together to help us use it. The main part is called the "central processing unit" or CPU, which is like the	
computer's brain. Another important part is the "monitor," where we ca	
s <mark>ee what the comput</mark> er is doing. We use a "keyboard" to type l <mark>ette</mark> rs a	
n <mark>u</mark> mbers into the computer. The "mouse" is a small device we move to)
control the computer and click on things	
1. What is the brain of a computer?	
Ans	
2. Which part of a computer used for typing?	
Ans	
3. Which device is used to move things on the computer?	